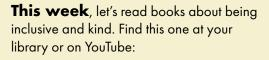



# FAMILY NEWSLETTER

A Clubhouse for All

TIME





**Spork** by Kyo Maclear

### Cookie Club

TOGETHER

#### What?

In the story of the week at school, a little mouse makes a clubhouse where everyone is welcome.

#### How?

Create a special cookie club and bake cookies for everyone. Invite neighbors, grandparents or friends to come to your special cookie club.

#### Why?

This activity nurtures kindness and builds a habit of thinking about others and showing we care.



experience

**Bddler** 

# A Clubhouse for All Calendar

#### language & literacy

#### **ACTIVE LISTENING** Say Hello Together LLD1 LISTENING

Practice signing words "together" and "hello" as you listen to a story.

#### math & reasoning

**SORTING & SHAPES** Mask Puzzles TR 6 CLASSIFICATION

See a mask and replicate it by matching the shapes.

#### music & movement

COORDINATION **Catch the World** PD 1 GROSS MOTOR

Explore tossing and catching a ball while the music plays.

experience Bodler

COLLAGING **Heart Friend** CA 3 VISUAL ARTS

Decorate a heart.

0

2

DRAMATIC PLAY **Paper Kite** MR 7 LOGIC & REASONING

Design a kite and test its ability to fly.

ESSON

.ESSON

LESSON

**ESSON** 

•// **\*** 

#### **BOOK DISCOVERY Turn the Page** LLD 5 CONCEPTS OF PRINT

**PICTURES & LETTERS** 

LLD 4 ALPHABETIC KNOWLEDGE

COMMUNICATION

LLD 5 CONCEPTS OF PRINT

Turn pages, read and point to the

Where is it?

prompted photo.

K Is for Kangaroo

Jump from K Card to K Card like kangaroos.

Pretend to read books. Practice turning pages from front to back.

#### SENSORY PLAY **Dough Hearts** MR 3 SHAPES

Explore pressing links into dough to create impressions.

#### **MEASURE WITH ME** Tall House MR 4 MEASUREMENT Explore height by stacking blocks.

#### **Brave to Share SED 3** ATTENTION & PERSISTENCE Sit in a circle and practice passing a toy while the music plays.

GROUP DANCE

### RHYTHM PATTERNS Polka Pat

CA 1 MUSIC

Tap a beat on a bowl or box along with a song.

#### COLORING Flying Letter K LLD 3 PHONOLOGICAL AWARENESS Color and trace on the letter K and kangaroo.

PAINTING **Stamping Hearts** CA 3 VISUAL ARTS

Stamp hearts on a paper.

**STICKER ART** 

PD 4 PERSONAL CARE

Mouse on Me



#### **STORY PLAY** Where Is Mouse? LLD 6 READING COMPREHENSION

Identify the characters in a story. Hold a character Story Piece and look for it in the book.

#### NUMBER PLAY **Counting Friends** MR 1 NUMBER SENSE

Count quantities and identify numerals up to ten by putting Forest Friends in numbered pockets.

#### LIFE SKILLS Moon Rice Balls **PD 5** NUTRITION

Explore making traditional moon rice balls

#### **SOUNDS & SIGNS** Letter K Sona CA 2 DANCE & MOVEMENT

Listen for the letter K and dance around the letter card like little gorillas.


#### **CREATIVE MOVEMENT Continent Dance**

CA 2 DANCE & MOVEMENT


Dance in personal space on a towel. Pause the music and run to another towel.

© 2023 Ex

#### Name body parts while applying stickers on hands, feet and other body parts.



**This week**, let's read books about people around the world. Find this one at your library or on YouTube:



Whoever You Are by Mem Fox

## FAMILY NEWSLETTER OUR WEEK WITH ALL Aboard!



TOGETHER TIME

### DIY Flag Stripes

#### What?

In the story of the week, your child learned about many different places and their flags.

#### How?

Cut strips of colored paper and glue them onto another paper to create a family flag. Ask your child to help you pick colors that represent your family.

#### Why?

This activity builds family unity as you create something special with each other.





# All Aboard! Calendar



#### language & literacy

# ESSON

ESSON

LESSON

LESSON

### **BOOK DISCOVERY**

**Global Paths** LLD 5 CONCEPTS OF PRINT

**PICTURES & LETTERS** 

LLD 6 READING COMPREHENSION

Tell a story with the Story Pieces.

**Global Storytelling** 

Develop book handling skills by following text from left to right.

#### math & reasoning

SORTING & SHAPES **Matching Suitcases** MR 6 CLASSIFICATION

Take turns matching suitcase cards.

#### music & movement

COORDINATION **Brave Balance** CA 2 DANCE & MOVEMENT

Use listening skills while dancing and touch the sticker each time the word "brave" is sung.

#### art & drama

#### COLORING Letter G Coloring LLD 7 WRITING

Strengthen fine motor and pencil control by tracing the letter G. Retrace the path in different colors

#### DRAMATIC PLAY **Camera Prop** CA 4 DRAMA

Make a camera and pretend to take photos.



#### COLLAGING Wooden Airplane SCI 3 PHYSICAL SCIENCE Build an airplane and test its ability to fly.

PAINTING Swirl World The second secon

Explore textures and color mixing.

#### **STICKER ART** Flags in My Passport PD 2 FINE MOTOR

Use visual scanning to identify and match a specific named sticker.

#### COMMUNICATION G-G-Gorilla **ESSON**

#### **LLD 4** ALPHABETIC KNOWLEDGE

Talk about the gorilla on the Letter G Card, then walk the gorilla piece along the path in the book

#### **ACTIVE LISTENING Travel Sounds**

LLD 3 PHONOLOGICAL AWARENESS

Imitate the sounds heard in a read-aloud story.

#### **MEASURE WITH ME** Spread Love PD 1 GROSS MOTOR

SENSORY PLAY

MR 3 SHAPES

Train Shapes

Explore concepts of distance by tossing an inflatable globe near and far.

Make shapes with play dough on a mat.

### NUMBER PLAY

**Over the Mountain** PD 1 GROSS MOTOR

Step up and down on a stool throughout the song.

### **SOUNDS & SIGNS** Gorilla & Me

LLD2 COMMUNICATION

Practice signing words "gorilla" and "me" along with a song.

# **CREATIVE MOVEMENT**

#### **STORY PLAY Global Story Pieces** LLD 6 READING COMPREHENSION

Listen actively and hold up the Story Piece when a character is named during a read-aloud.



Make coin rubbings and learn about money.

#### GROUP DANCE Dance to Red PD 1 GROSS MOTOR

Dance with a partner. Hold hands and move together to colored papers on different walls.

### **RHYTHM PATTERNS Air Hearts**

### **Counting Flags** MR 1 NUMBER SENSE

Count quantities up to 10 with flags.

e, c

CA 1 MUSIC


Dance expressively to the music.



## FAMILY NEWSLETTER OUR WEEK WITH Down by the Station

TIME

**This week**, let's read books about trains. Find this one at your library or on YouTube:



**Freight Train** by Donald Crews

# Choo Choo

TOGETHER

#### What?

In the story of the week at school, we read the popular rhyme "Down by the Station."

#### How?

Make curvy and long chalk lines on your driveway. Pretend they are train tracks and explore walking on them.

#### Why?

This activity builds motor and geography skills by coordinating movements to follow the path. experience

# Down by the Station Calendar



#### COORDINATION **Boat Pose**

PD 1 GROSS MOTOR

Do the Yoga pose during the song to improve balance, flexibility and strength.

#### art & drama

experience

**Bddler** 

#### PAINTING **Train Tracks** CA 3 VISUAL ARTS

(Y

Explore painting over tape and see what happens when the tape is removed.

#### DRAMATIC PLAY **My Little Train** SED 2 SELF-REGULATION

Decorate a wooden train.



#### COLORING **Station Rhyme Coloring** PD 2 FINE MOTOR

Color the rhyme page.

#### COLLAGING Tower Building THE MR 5 PATTERNS

Build a tower sculpture inspired by the Leaning Tower of Pisa.

#### **STICKER ART Train Stickers** PD 2 FINE MOTOR

Build eye-hand coordination by holding the sticker sheet with one hand and peeling off a sticker with the other/dominant hand.

### language & literacy

**PICTURES & LETTERS** Hieroglyphic Drawings LLD 7 WRITING Explore writing with hieroglyphics.

#### LIFE SKILLS **Engine Puff Scoop**

PD 4 PERSONAL CARE

SENSORY PLAY

TR 5 PATTERNS

**Stair Patterns** 

Make patterns with colors.

Explore concepts of self-care by using a spoon to scoop.

#### CREATIVE MOVEMENT **Train Station Dance** PD 1 GROSS MOTOR

Play follow the leader while listening to a read-aloud.

#### RHYTHM PATTERNS Russian Polka CA 1 MUSIC

Dance along to the music of the Russian Polka.

#### **SOUNDS & SIGNS** Go Low

Listen for the words "go" and "stop." Sign the words to the music.

#### **GROUP DANCE Chinese Ribbon Dance** CA 1 MUSIC

Move expressively to a Chinese ribbon dance song.

**ACTIVE LISTENING Story Train SED 3** ATTENTION & PERSISTENCE

**BOOK DISCOVERY** 

LLD 5 CONCEPTS OF PRINT

hiding under it.

What's on the Track?

Place a sticky note on each book page. Lift

the flap and determine if a word or picture is

Increase attention span while listening to stories by holding a toy train or toy car.

#### COMMUNICATION **Read More?** LLD 2 COMMUNICATION

Use the signing word and practice

it in a mirror.

#### **STORY PLAY** Where is the Train? LLD 2 COMMUNICATION

Hide the train Story Piece under a bowl. Tell a story about why the train may be hiding.

#### **MEASURE WITH ME Train Station Depot** MR 4 MEASUREMENT

Explore weight by carrying jugs to a sign.

### NUMBER PLAY

### Train Car Numbers

MR 1 NUMBER SENSE

**SORTING & SHAPES** 

Explore simple color patterns.

**Train Patterns** 

MR 5 PATTERNS

Put sticks on a train car in the same quantity as its number.

## CA 2 DANCE & MOVEMENT



LESSON

ESSON


.ESSON

LESSON



Ö

g




# FAMILY NEWSLETTER



TIME

**This week**, let's read books about traveling around the world. Find this one at your library or on YouTube:



We All Go Traveling By by Sheena Roberts

### City Landmarks

TOGETHER

#### What?

In the story of the week, we read a book about many different places with amazing landmarks.

#### How?

Take a trip and visit a special landmark in your town (statue, fountain, building or bridge) and take a photo of your child next to it.

#### Why?

This activity helps your child learn about their community, build pride and helpsthem understand the concept of special cultural places.



experience

# Wonder Around the World Calendar

#### language & literacy

#### **BOOK DISCOVERY** Wonder & Read

LLD 5 CONCEPTS OF PRINT

COMMUNICATION

Make letters out of rocks.

**Red Rock Letters** 

LESSON

ESSON

.ESSON

LESSON

LESSON

Explore the book and how to hold it rightside up. Use the pictures as clues to what is happening in the story.

#### math & reasoning

#### **SORTING & SHAPES Global Matching**

MR 6 CLASSIFICATION

SENSORY PLAY

PD 2 FINE MOTOR

to make tracks.

**Dough Tracks** 

**MEASURE WITH ME** 

**Heart Sizes** 

different-sized hearts.

MR 4 MEASUREMENT

Look at images from around the world and match them

Play with dough, then roll wheeled toys over it

Explore big and small sizes by comparing two

#### music & movement

#### COORDINATION **Heart Path** PD 1 GROSS MOTOR

Dance and improve balance by walking heelto-toe on a masking tape path. Step over toys on the line.

#### GROUP DANCE Show Me Green LLD 1 LISTENING

Listen for the color word(s) as the song plays and hold up the matching colored paper.

#### CDEATIVE MOVEMENT Seven Continents

LLD 1 LISTENING

Invent movements for specific words in the song.

art & drama

experience

**Bddler** 

#### COLLAGING **Cathedral Collage**

MR 2 SPATIAL AWARENESS

Strengthen fine motor coordination by picking up and gluing shapes to create a cathedral collage.

### **Pyramid Painting** CA 3 VISUAL ARTS

Build fine motor control by stamping blocks on a Pyramid paper.

#### DRAMATIC PLAY **Mountain Goat Headband** Transfer CA 4 DRAMA

Make a Mountain Goat Headband. then climb and jump like goats.

#### COLORING Letter Q Coloring

Explore standing and tracing over the letter Q and coloring pictures that begin with the letter Q.

#### **STICKER ART World Map Stickers** PD 2 FINE MOTOR

Practice the pincer grip by peeling off stickers and decorating a Story Scene.

### **ACTIVE LISTENING** World Wonders

### LLD 1 LISTENING

Practice signing words "world" and "wonder" as you listen to a story and explore a book.

#### **PICTURES & LETTERS** Q Is for Queen LLD 3 PHONOLOGICAL AWARENESS

Go on a treasure hunt for "jewels" (pompoms) and put them on the Letter Q Card's crown.

### LIFE SKILLS

Take turns moving a piece on the Game Board and learn about the world.

### CA 1 MUSIC

**SOUNDS & SIGNS** 

Letter Q Sona

CA 2 DANCE & MOVEMENT

card like little quails.

Make music with friends by tapping with sticks or spoons on one box together.

Listen for the letter Q and move around the

© 2023 Ex

#### **STORY PLAY** World Travel Bingo 🔶 SS 3 GEOGRAPHY

Play bingo and learn about landmarks.

### Around the World SED 2 SELF-REGULATION

### **RHYTHM PATTERNS Bang on the Boat**



### **Travel Transportation Toss**

Explore tossing a globe onto a Number Card.